

Attendance



11,000+

Virtual streams recorded

5

Average number of virtual unlocks per person

(based on 304 survey responses)



680+

Vehicles attended drive-in movies

2


Average number of
Drive-ins attended per person

(based on 144 survey responses)

2.37

Average number of people attended in a party

(based 276 survey responses) on



Attendee Data

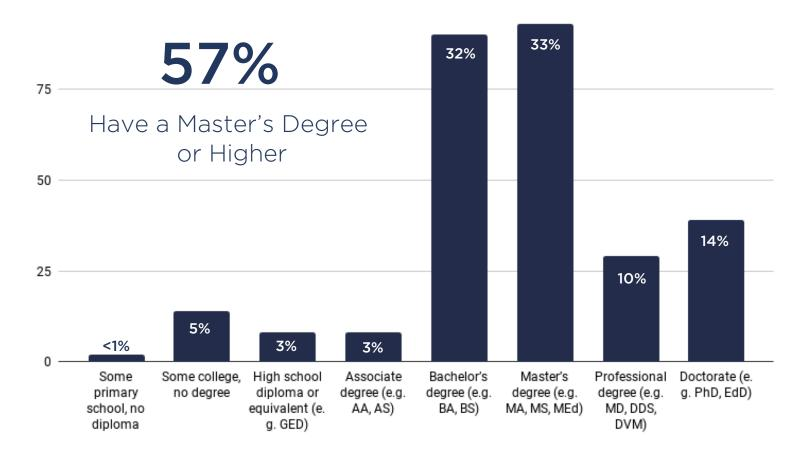
- 67% are residents of Charlottesville City and Albemarle County
- 23% are residents of other Virginia cities and counties
- 10% are from out-of-state

82%

Of patrons have an income Greater than \$60,000

(based on 245 survey responses)

Degree Representation



Attendee Data (cont'd)

How many years have you attended the VAFF?

100

75 22% 50 25

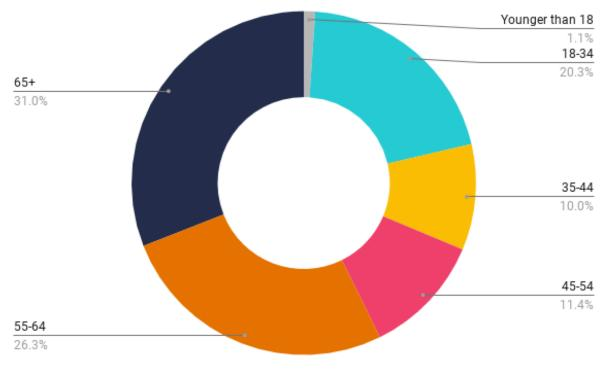
5-9 years

10+ years

2-4 years

This was my first year!

Age Representation





UVA Affiliation

473

UVA student Art\$ virtual passes issued

60% of VAFF patrons* have a connection to UVA!

11%

Current Students

23%

Alumni

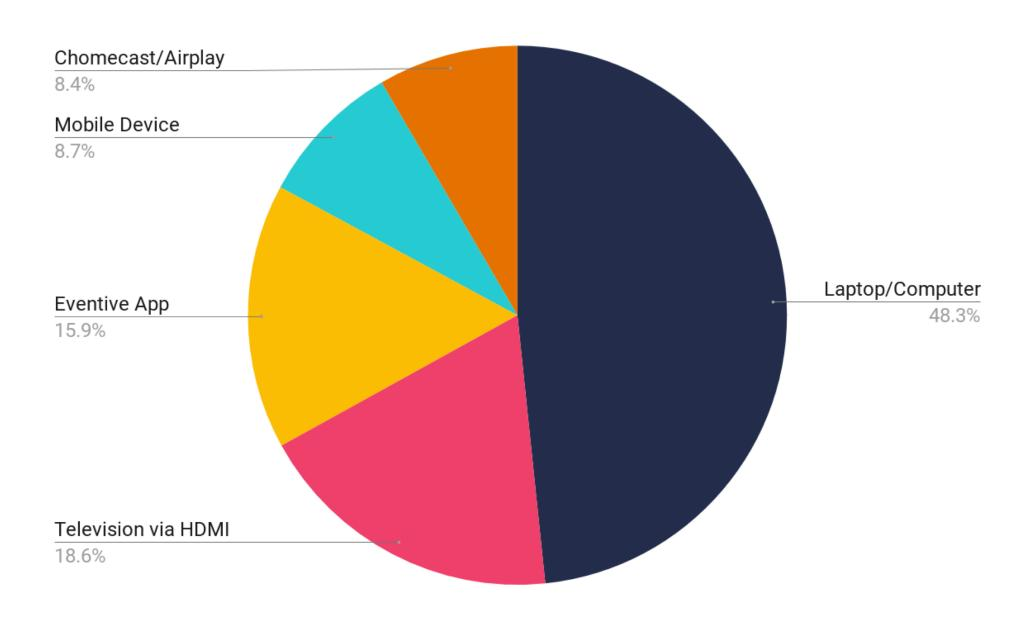
19%

Faculty or Staff

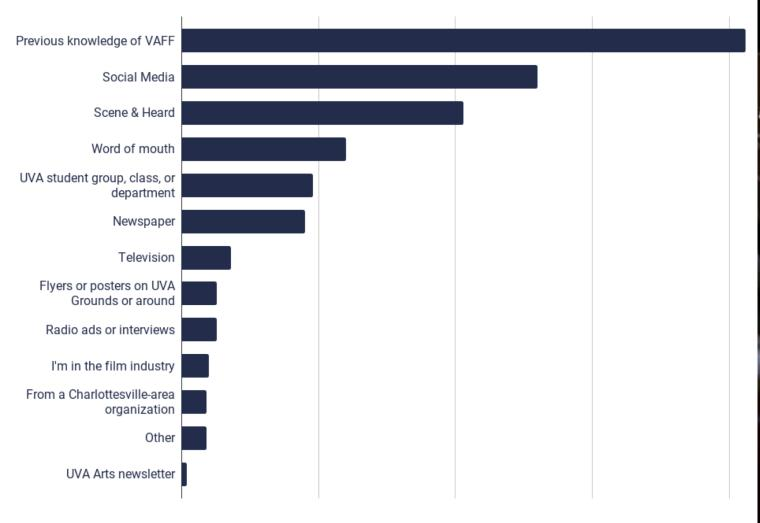
7%

Parents of Students

How did you watch the 2020 virtual program?



How'd you hear about the festival?





What did you like best?

Access and to wonderful selection of independent, foreign and documentary films.

Flexibility to watch films on my own schedule.

Availability to movies that would have normally sold out.

Cultural variety of films.

The Drive-In option!

That it happened at all.

Constructive Comments

I would like the drive-in and virtual options to continue during normal festival operations.

A longer viewing window for films would be helpful.

Dairy Market venue has a lot of obstructions and surrounding lights.

Some discussions were too long.

Plenty of critique on the Eventive platform.